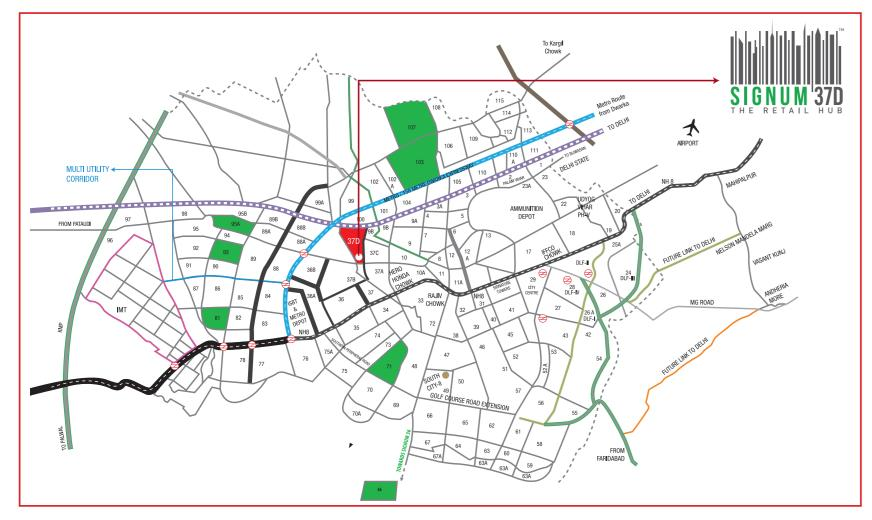
## INVESTMENT STARTS FROM

## INVESTMENT STARTS FROM ₹25 LACS\* DOUBLE HEIGHT SHOPS SHOP STARTS FROM 190 SQ. FT. COMMERCIAL MARKET FOR 15,000<sup>TH</sup> RESIDENT



### LOCATION ADVANTAGES

3km from NH 8, faster access to Hero Honda chowk, IMT Manesar & Multi-utility corridor.

1 KM away from Dwarka Expressway One of the Hottest investment locations in India.

2 min. away from proposed Metro Station.

More than 5 world class hospital within minutes.

10 minutes from Gurgaon Railway station

10 mins drive from both IGI Airport and Dwarka-Manesar Expressway and in future Metro will be operational.

Present in already habitated area with established market, schools like (Nabya School, Euro International school etc.).

Transportation & Medical facilities like (Park Hospital, Vedik hospital, Balajee hospital, SGT Medical college and Hospital) are nearby. 1800 MNCs are close by.

Several 5 star hotels and fine-dining restaurant right around the corner.

Bird sanctuary, bio-diversity park and several green area are near by.

All existing amenities like Schools, Hospitals and Entertainment Hubs just at drive of 15 Minutes







#### SIGNATUREGLOBAL (INDIA) PVT. LTD. | CIN: U70101DL2011PTC220275

CORPORATE OFFICE: GROUND FLOOR, TOWER A, SIGNATURE TOWERS, GURUGRAM - 122001 WWW.SIGNATUREGLOBAL.IN

HARERA NO.: 03 OF 2017 DATED 20.06.2017 • LICENCE NO.: 04 OF 2017AND DATED 02/02/2017

ent) Act 2016 and the rules made there under have brought significant changes to the real estate sector. The promoter/developer is fully committed to be compliant with the provisions laid down under RER/ inspect the site where the project is proposed to be constructed and shall not merely rely upon or to be influenced by any architectural impression, plan or sales brochure and therefore requested to make pro-The images shown here are indicative of design and for illustration purposes only further the actual design may vary in fit and finish from the one displayed above, Project details / specifications can also b charges if applicable, T & C Apply. 1 Sq. mt = 10.7639 sq. ft.













# **HIGH STREET MARKET** BANG ON 80ft. WIDE ROAD RETAIL HUB AT SECTOR-37D



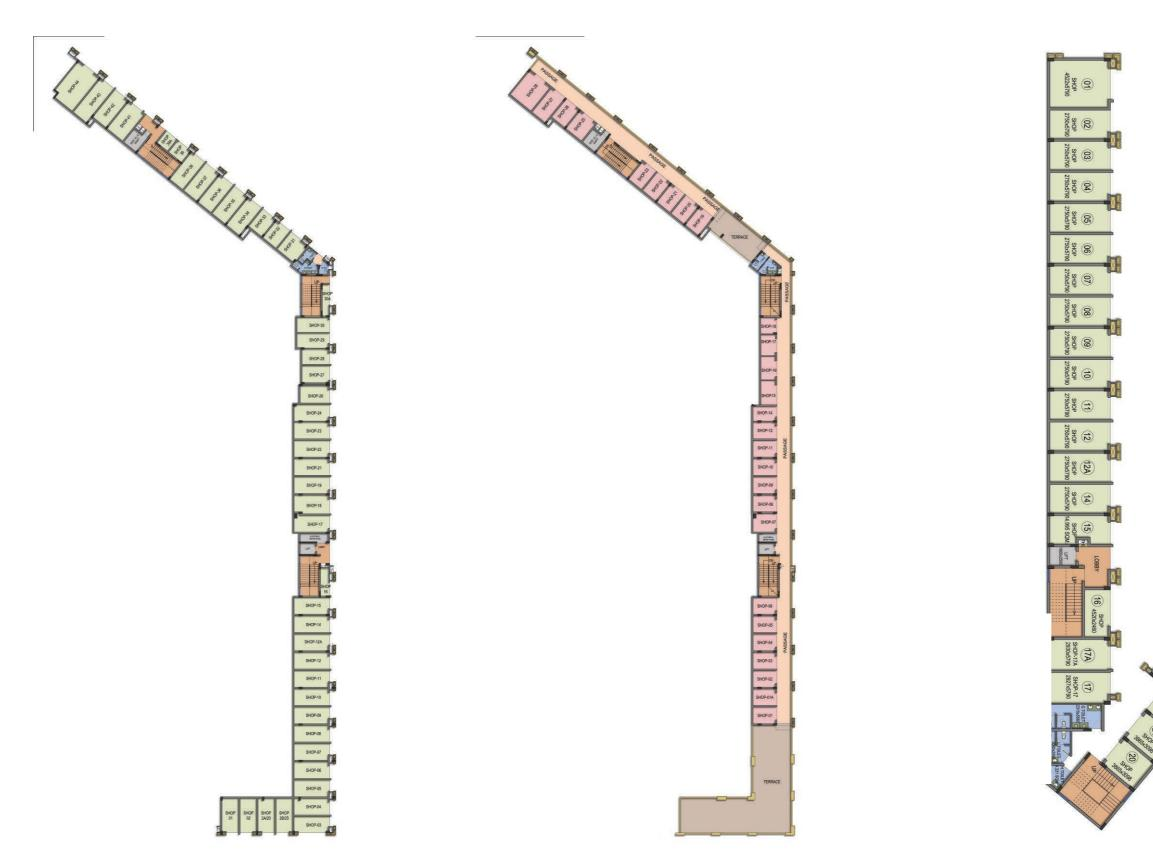
## DAILY NEED SHOPS (DNS):

SHOP CATEGORIES: The following are the type of shops every society needs

1.	General Store	16.	Garment Shop
2.	Saloon	17.	Footwear Shop
3.	Beauty parlor	18.	Gift Shop
4.	Restaurants	19.	Clinics
5.	Chemist	20.	Dentist
6.	Photo studio	21.	Pathology
7.	Mobile Recharge / Accessories	22.	Optical shop
8.	Pets shop	23.	Vegetable shop
9.	ATM	24.	Dry cleaner
10.	Gym	25.	Banks
11.	Bakery shop	26.	Sweet shop
12.	Hardware shop	27.	Electricals
13.	Tailor	28.	Take away coun
14.	Boutique	29.	Grocery stores

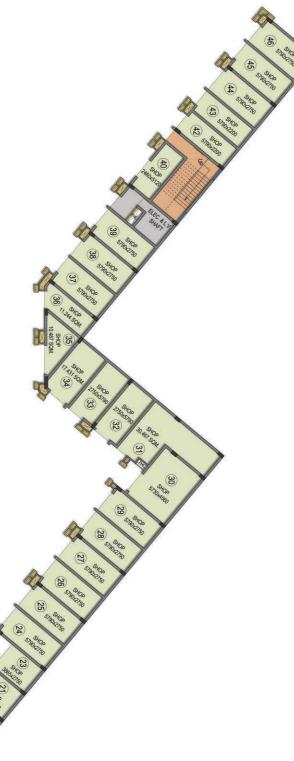
15. Pure stationery

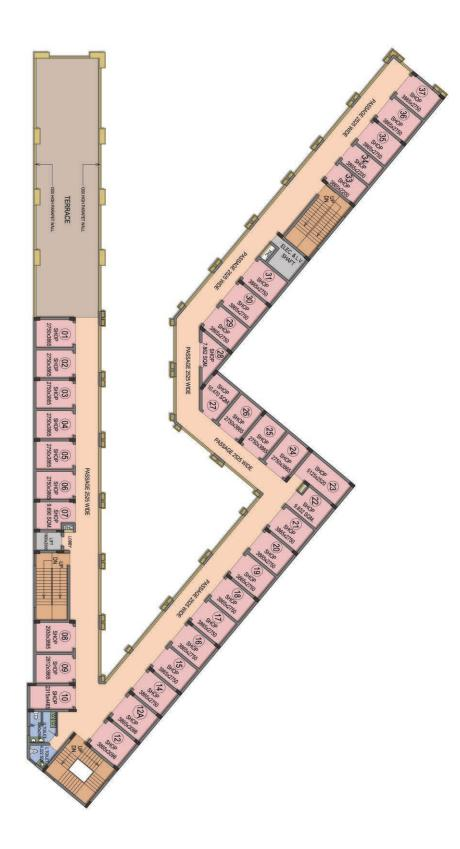
	To REMARK WIDE ROAD	
ds:		
	INTERPORTUTE PERCENT AND	
	SECTOR 37D	
ters		
	SIGNUM 37D The retail hub	
	THE RETAIL HUB	



**BLOCK A - FIRST FLOOR** 

**BLOCK A - GROUND FLOOR** 





**BLOCK B - FIRST FLOOR** 

BLOCK B - GROUND FLOOR